





Battery-powered Shades by Lutron® Smart. Synchronized. Silent.

Ultra-quiet Serena® battery-powered shades install wirelessly and can be operated from anywhere in the room using a remote control. These luxury shades—starting at just \$349—were designed with your lifestyle in mind.

Two design styles

Available in roller or insulating honeycomb shade styles

Easy to install

Shades install and operate without wires

Low maintenance

Shades feature industry-leading battery performance, and batteries can be replaced without taking down the shades

Fashionable aesthetics

Choose from a wide variety of fabric colors and textures

Cordless design

A safe solution for homes with children or pets

Smart device control

Use the Smart Bridge and the free Lutron App for convenient control from anywhere

Warranty

Shades are backed by Lutron's 8-year warranty

Roller shade

Insulating honeycomb shade

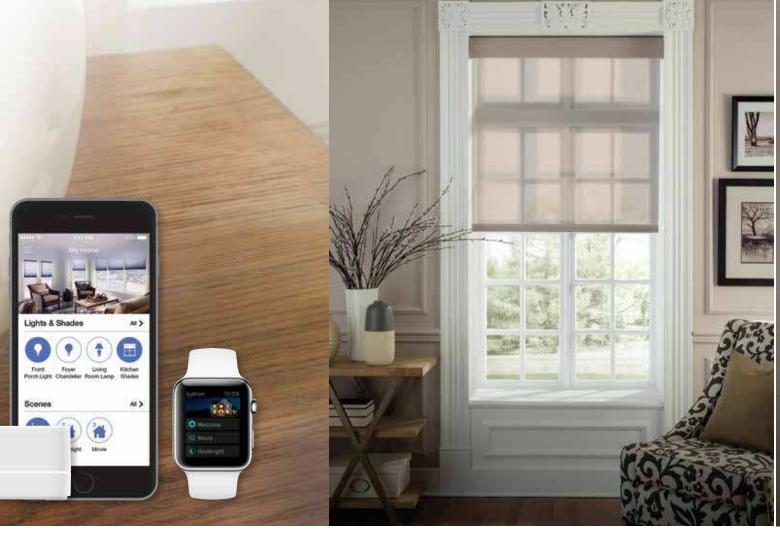




Table of Contents

Shade applications and benefits	02	Honeycomb energy savings	30
Roller styles and fabrics	26	Wireless control options	32
Honeycomb styles and fabrics	28		

Visual appeal

Block the sun in style. Press one button and shades move in perfect unison, staying aligned across adjacent windows — giving your home a unified look both inside and out.

Before

In this room

Smartphone with Lutron App

Ughts & Shades AS >

Sheer roller shade in Bistre, Nutmeg

Convenient control

Transform your kitchen. Soften harsh daylight quickly and easily, creating the perfect ambiance for entertaining.

Before

()图

In this room

Wireless RF 4-group control with "favorite scene" button

Single-cell, Sedona honeycomb shade in Truffle from the *Designer Collection*

Temperature management

Recline in comfort. Prevent the midday sun from turning your sunroom into a sauna. Press one button to lower shades, keeping you cool and comfortable.

Before

In this room

Wireless RF 4-group control with "favorite scene" button

Double-cell, light-filtering honeycomb shade in Storm from the *Rio Collection*

Relax and unwind Escape. With your handheld remote, you can adjust the position of your shade mid-soak, giving you the convenience you need and the break you deserve. Before In this room Pico_® wireless control with tabletop pedestal in Monomer, Dusk











Protection for interiors

Over time, the sun's rays can damage hardwood floors and furnishings. Use Serena® shades to **conveniently block those rays** and **protect your valuables**.

Before

In this room

Wall-mounted Pico_® wireless control with Claro wallplate

Single-cell woven in Espresso

Control within reach

Add convenience. Adjust hard-to-reach, second story shades safely and effortlessly. Operate your shades with the touch of a button from anywhere in the room.

Before

In this room

Wireless RF 4-group remote control with "favorite scene" button

Translucent roller shade in Palette, Blanc

Unwavering stability

Keep your shades where they are meant to be. Our cable-guided honeycomb shades are perfect for challenging locations such as doors or areas with heavy air flow. This shading solution will ensure that your shades only move when you want them to.



Hardware color options



Snow





Biscuit

Sienna





Pico_® wireless control with Claro_® wallplate

Single-cell, light-filtering honeycomb shade in Sand from the *Rio Collection*



Roller shades

A contemporary and stylish window treatment that combines superior functionality with a clean and elegant aesthetic.

Shades are available in a variety of fabric colors and textures. Choose from sheer, transluscent, and blackout fabric options.



Sheer

- Open weaves preserve views to outside and filter sunlight
- · Ideal for rooms where you don't need complete privacy



Translucent

- Tighter weaves transform harsh daylight into a soft, filtered glow
- Provides increased privacy for spaces like bathrooms



Blackout

- Opaque fabrics block light from entering the space
- · Ideal for bedrooms and media rooms for complete privacy

Top treatment options







Roller shade with fascia—for a complete, finished look

• Fabric-wrapped fascia matches the roller shade fabric

Roller shade without fascia for windows that will use a separate, custom top treatment

 Versatile design that works with cornices, swags, drapery, or valances

Fabric collections

Serena® roller shades are available in over 75 fabrics, including cool hues and bold colors that pop.

Palette (blackout and translucent) a wide array of colors ranging from nature-inspired hues to vibrant bolds (blackout fabrics are the same color on both sides)

Sheerlite 3 and Sheerlite 5 (sheer) solar screen fabrics with two-toned color weaves

Hue (blackout) a timeless color palette with classic neutrals and standard bolds (fabric is dual-sided with a white backing)

Monomer (sheer) delicate linens in warm neutrals

Bistre (sheer) textured linens in simple, classic tones

Format (sheer) smooth fabrics in colors that range from sophisticated whites to deep neutrals

Ream (sheer) a warm selection of bolds with a subtle shimmer

Loom (translucent) woven, natural fibers in warm earth tones

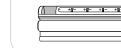
Check out our wide range of colors at **www.lutron.com/Serena** or download the **Lutron Fabric Collections app** on the App Store.

Note: Light transmittance can affect color appearance of sheer and translucent fabrics.

Easy maintenance

 Innovative headrail simply tips forward to reveal the battery tray without taking the shade down





Tip down the headrail.

Change the batteries and tip headrail back into place.

* Matching cordless manual shade options are also available.

2



Honeycomb shades

A stylish, functional, automated shade that adds convenience, enhances your décor, and saves energy.

When selecting a shade fabric, you don't need to sacrifice fashion for function. Whether you want to cut glare, add insulation, or block sunlight, you can choose from a beautiful palette of colors and textures that will meet those needs, all while adding a signature look to every space.



Light-filtering - Single-cell

- Transforms harsh daylight into a soft, filtered glow
- Provides varying levels of privacy from the outside
- Saves energy with insulating fabric and design



Light-filtering – Double-cell

- Allows some light to filter into the space
- Saves even more energy with double-cell insulating design



Room-darkening - Single-cell

- Blocks light from entering into a space
- Creates complete privacy from the outside
- Saves the most energy due to aluminum lining



Fabric collections

Serena® honeycomb shades are available in a variety of opacities and colors.

Cyprus (light-filtering or room-darkening) traditional neutrals

Monaco (light-filtering or room-darkening) warm tints in spun lace

Rio (light-filtering or room-darkening) a variety of colors from whites and tans to bold hues that pop

Sedona (light-filtering) airy sheers in a natural palette

Prague (light-filtering) earth tones paired with woven linen

Napa (light-filtering) textured, soft neutral tones and rich browns

Check out our wide range of colors at **www.lutron.com/Serena** or download the **Lutron Fabric Collections app** on the App Store.

Note: Light transmittance can affect color appearance of light-filtering fabrics.

Easy maintenance

Our exclusive Tap n' Tilt $_{\text{\tiny TM}}$ technology makes changing the batteries a breeze, without ever removing the shades.



Simply press the release buttons, allowing the headrail to tilt forward.



Change the batteries.



Snap the headrail back into place.

* Matching cordless manual shade options are also available.



Serena_® honeycomb shades

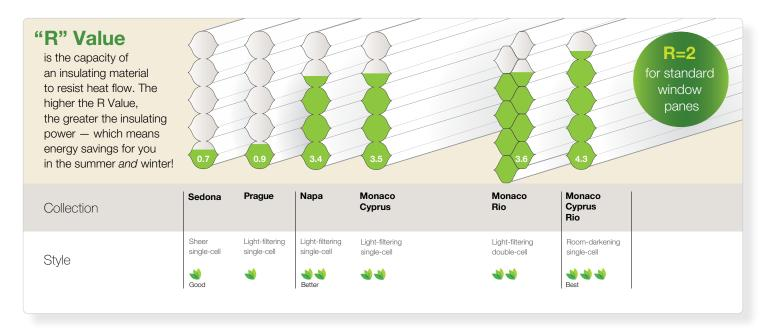
Effortless energy savings

Lowering shades in the summer prevents the sun's rays from heating up a room, while raising them in the winter captures heat from those rays, helping you save energy and money.

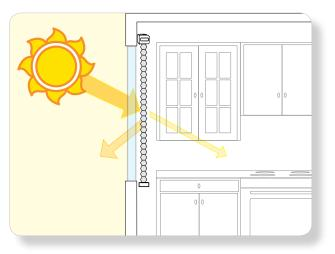
Serena honeycomb shades capitalize on that energy savings. In fact, they can double the insulation of your windows.

Serena honeycomb shades have pockets that trap air, providing superior insulation when lowered. They come in a variety of styles, and as you can see from the following chart, deliver varying R values depending on the style.

Honeycomb shades

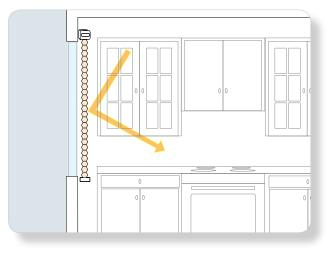


Summer energy savings



Reflect summer sun and keep inside air cooler

Winter energy savings



Prevent heat loss in winter, keeping inside air warmer

The wireless RF remote control

Control from anywhere in the room



Radio frequency (RF) remote control

An RF wireless control operates via radio frequency, allowing flexible control of your shades from anywhere in the room. This remote is ideal for use with shades installed behind a drapery, a valance, or a cornice because the remote's signal doesn't require line-of-sight to the shade for it to operate flawlessly.

You can choose from a single-group Pico_® wireless control or a 4-group control.

Single-group RF remote control

This option allows you to control a single shade or multiple shades with one button press.

You can:

- use the Pico® as a hand-held device
- · mount it wirelessly to a wall
- place it on a tabletop pedestal



Pico wireless control with a tabletop dual pedestal



Pico wireless control with a tabletop pedestal



Hand-held Pico wireless control



Pico wireless control with a Claro® wallplate

4-group RF remote control

This remote has four buttons. Each button can be programmed to a single shade or to a select group of shades that you want to control at the same time.

This control is only available as a hand-held device and can't be wall-mounted or placed on a pedestal.



The Smart Bridge and Lutron app

Control from anywhere in the world

With the new Smart Bridge from Lutron, you can control your shades from anywhere in the world using your mobile device. Simply plug the bridge into your wireless router and download the free Lutron App for the ultimate in shade control.

And with the ability to set timeclocks to adjust your shades automatically at certain times of day, you can truly automate your shade control. This feature adds a measure of security, giving the impression that you are at home even if you're on vacation.



32

See how easy it is to:

- · Measure for Serena® shades
- · Choose the control that's best for you
- · Install the shades
- · Program the control
- · Change the batteries

For more information and step-by-step videos on these topics, please visit **www.lutron.com/Serena.**









www.lutron.com/Serena

World Headquarters 1.610.282.3800 Serena Support: 1.888.445.8063

© 2015 Lutron Electronics Co., Inc. P/N 367-2446 REV E



